

DRRC's Group Assigner

drrc@kellogg.northwestern.edu

kellogg.northwestern.edu/drrc

groupassigner.com

Welcome to Group Assigner

What does Group Assigner do?

What does Group Assigner do?

It Makes Life Easier!

What Group Assigner Does

- Takes your class roster

What Group Assigner Does

- Takes your class roster
- Assigns your students to a series of groups for different exercises

What Group Assigner Does

- Takes your class roster
- Assigns your students to a series of groups for different exercises
 - You select the number of groups for each exercise

What Group Assigner Does

- Takes your class roster
- Assigns your students to a series of groups for different exercises
 - You select the number of groups for each exercise
 - Group Assigner will randomly assign students to the groups....

What Group Assigner Does

- Takes your class roster
- Assigns your students to a series of groups for different exercises
 - You select the number of groups for each exercise
 - Group Assigner will randomly assign students to the groups...
 - But with a memory! It will minimize the number of times the same students are in the same groups!

Easy to Use!

- Step 1: Load your class list into Group Assigner

Dispute Resolution Research Center

[Center Info](#) [Teaching Materials](#) [Education](#) [Research](#) [Contact](#) [Kellogg Home](#)

Group Assigner

[My Courses](#)[Edit Subscription](#)[Help](#)[Log Out](#)

Kellogg Group Assigner

Group Roster

Negotiating with Doug! [Import class roster from Excel file](#)

Step 1

Please ensure that your class roster is in a first name last name format in a single column. The first and last name should be separated by a space (no commas). If your class is currently in two columns, you can merge columns together in Excel by entering the formula =FIRSTNAMECOLUMN&" "&LASTNAMECOLUMN in a third column (for example =C2&" "&D2) and then drag the length of the column to copy this formula down.

Step 2

Download the Excel Template by right-clicking [this link](#) and selecting "Save As"

Step 3

Locate the Excel template on your hard drive and open the file

Step 4

Copy the column from the source document. In the Excel template, select the first yellow cell (C2) and then select Edit->Paste Special->Values

Step 5

Save and close the Excel template

Step 6

Upload the file

 [Use numbers only](#) students

Easy to Use!

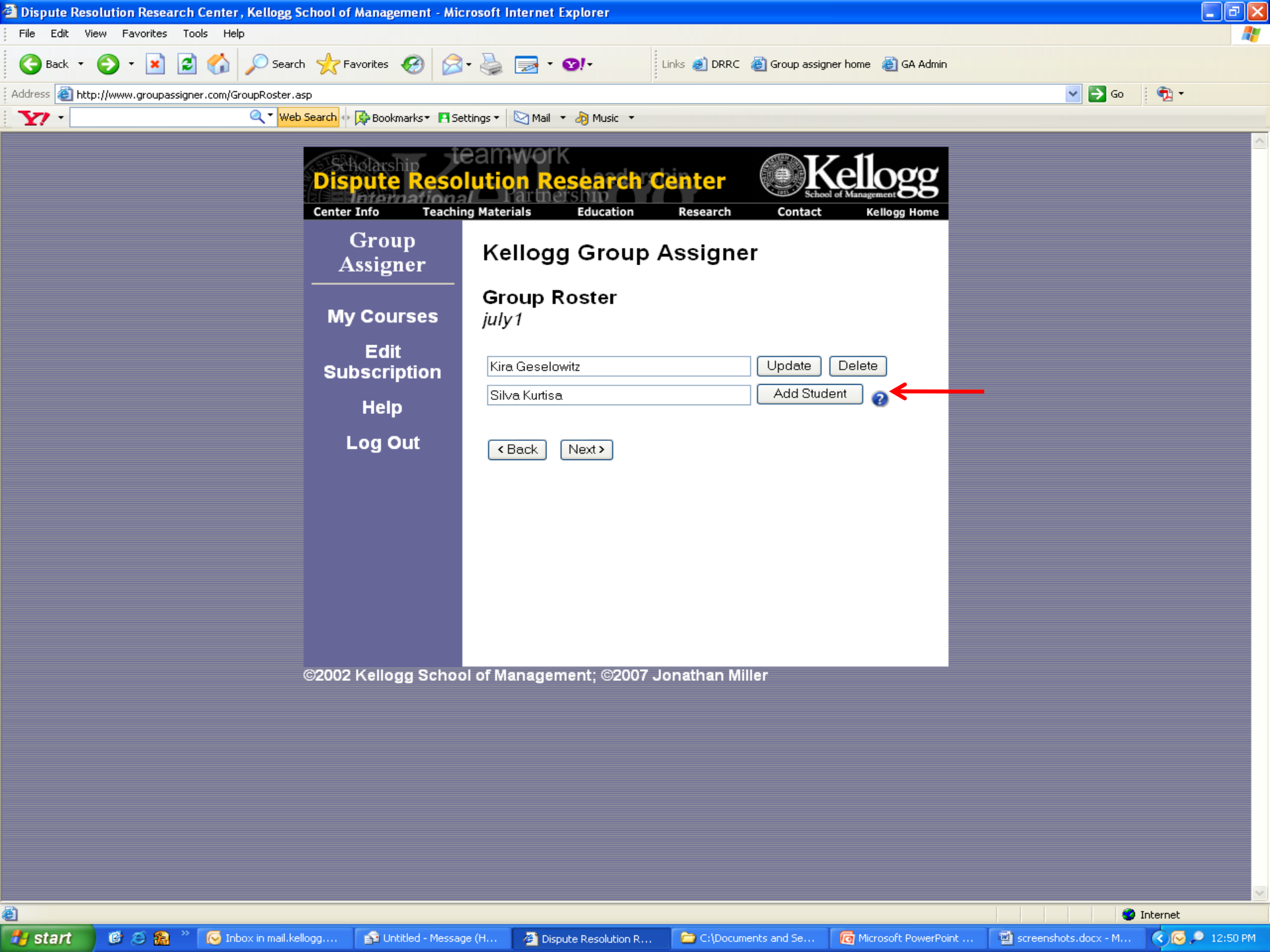
- Step 1: Load your class list into Group Assigner
- There are two ways to do this.

Easy to Use!

- Step 1: Load your class list into Group Assigner
- There are two ways to do this.
- One: The Old-Fashioned Way

Easy to Use!

- Step 1: Load your class list into Group Assigner
- There are two ways to do this
- One: The Old-Fashioned Way
 - One at a time, by hand



Easy to Use!

- Step 1: Load your class list into Group Assigner
- There are two ways to do this
- Two: the Excel Way

Easy to Use!

- Step 1: Load your class list into Group Assigner
- There are two ways to do this
- Two: the Excel Way
 - Download Group Assigner's Excel template

Dispute Resolution Research Center

[Center Info](#) [Teaching Materials](#) [Education](#) [Research](#) [Contact](#) [Kellogg Home](#)

Group Assigner

[My Courses](#)[Edit Subscription](#)[Help](#)[Log Out](#)

Kellogg Group Assigner

Group Roster

Negotiating with Doug![Add Student](#)[Import class roster from Excel file](#) 

Step 1

Please ensure that your class roster is in a first name last name format in a single column. The first and last name should be separated by a space (no commas). If your class is currently in two columns, you can merge columns together in Excel by entering the formula =FIRSTNAMECOLUMN&"&LASTNAMECOLUMN in a third column (for example =C2&"&D2) and then drag the length of the column to copy this formula down.

Step 2

Download the Excel Template by right-clicking [this link](#) and selecting "Save As"

Step 3

Locate the Excel template on your hard drive and open the file

Step 4

Copy the column from the source document. In the Excel template, select the first yellow cell (C2) and then select Edit->Paste Special->Values

Step 5

Save and close the Excel template

Step 6

Upload the file

[Browse...](#)[Upload](#)[Use numbers only](#)

students

[Import](#)[< Back](#)[Next >](#)

Easy to Use!

- Step 1: Load your class list into Group Assigner
- There are two ways to do this
- Two: the Excel Way
 - Download Group Assigner's Excel template
 - Open it on your desktop

 f_x

K

Full Name (FIRSTNAME LASTNAME)

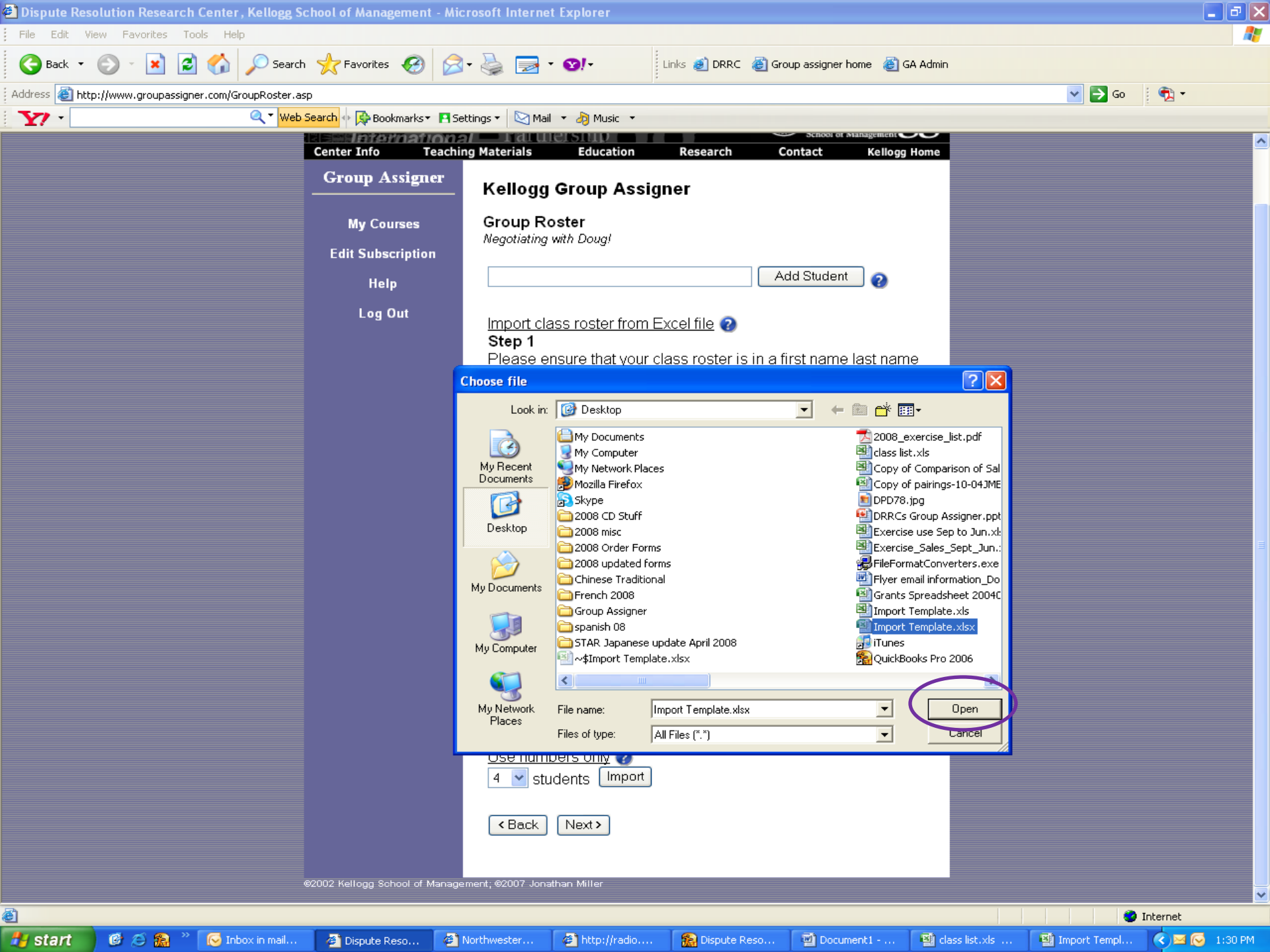
Easy to Use!

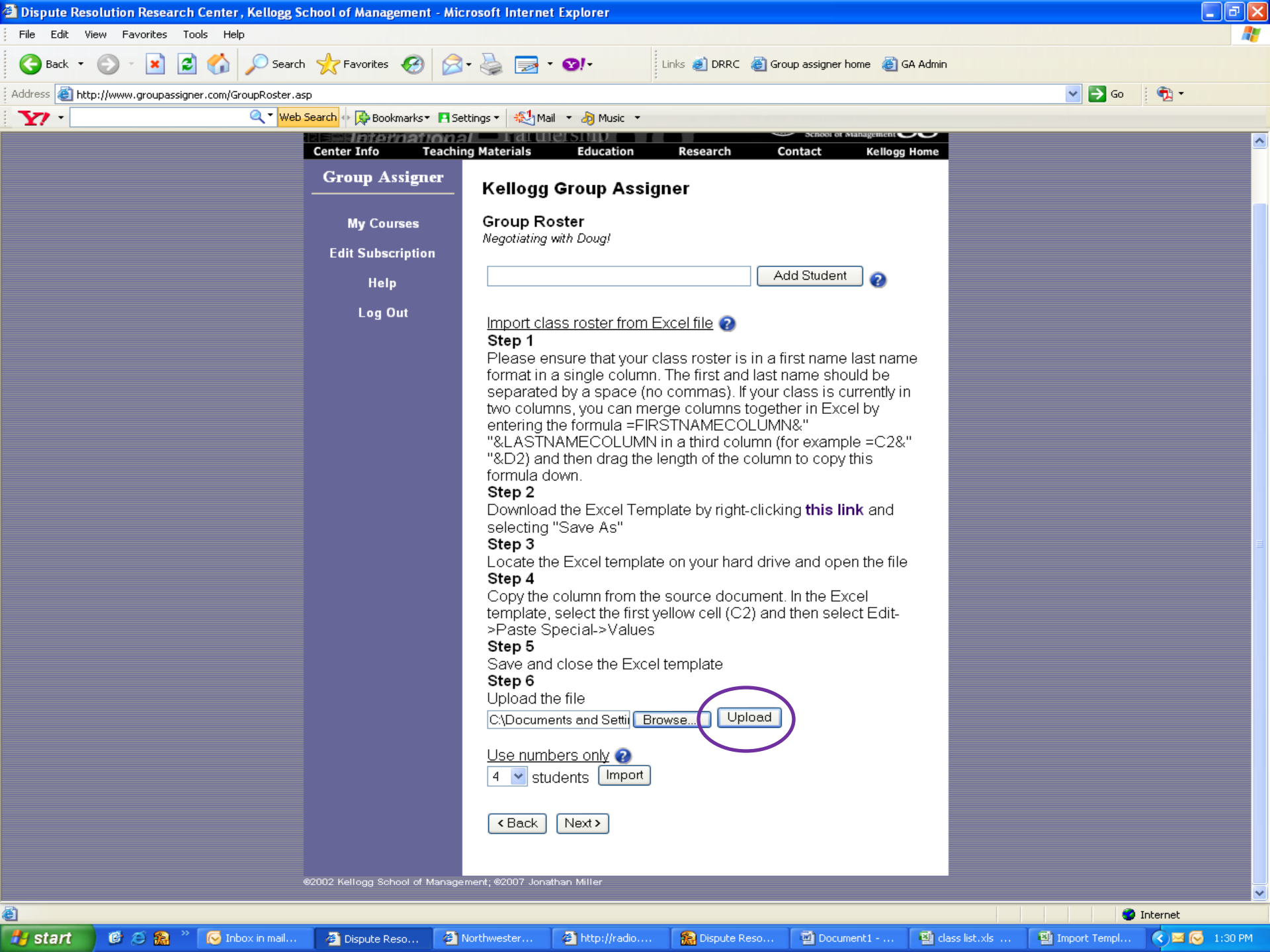
- Step 1: Load your class list into Group Assigner
- There are two ways to do this
- Two: the Excel Way
 - Download Group Assigner's Excel template
 - Open it on your desktop
 - Paste your class list into the template

C2 Bradbury, Jacob												
A		C										
1	Instructions:	Full Name (FIRSTNAME LASTNAME)										
2	Please enter the full name (first and last) of each student into the yellow highlighted cells to the right	Bradbury, Jacob										
3		Briones, Elena										
4		Canavor, Victoria										
5	Note:	Carrier, Julie Ann										
6	-Format should be FIRSTNAME LASTNAME (no commas)	Ciafone, Christina										
7	-Enter one student per row	Donahoe, Ellen										
8	-There should be no blank rows between students	Feinberg, Stephen										
9	-You may copy and paste data from another Excel workbook containing your class roster	Frysinger, Krista										
10	-You can combine first and last name columns by using the cell formula =FIRSTNAMECELL & " " & LASTNAMECELL	Gordon, Julie Anne										
11		Hata, Akio										
12		Hougum, Robin										
13		Kamada, Takeo										
14		Kapadia, Rajan										
15		Klein, Alexander										
16		Le Binh, Khai										
17		Matsuo, Toshiya										
18		Matsuyama, Itaru										
19		Matthews, Michael										
20		Mikulski, Lauren										
21		Nelson, Katherine										
22		Obuchi, Fuminari										
23		Otaki, Yusuke										
24		Punreddy, Megha										
25		Ramirez Garcia, Fernando										
26		Sagawa, Shigeto										
27		Salzman, Michael										
28		Sanchez Ruiz, Francisco										
29		Singh, Harsher										
30		Srinidhi, Supriya										
31		Suresh, Anita										
32		Tilzer, Nicole										
33		Vasquez, Juan										
34		Ward, Julie										
35		Whinna, Kimberly										
36		Wilson, Kari										
37		Yam, Andrew										
38												
39												
40												
41												
42												

Easy to Use!

- Step 1: Load your class list into Group Assigner
- There are two ways to do this
- Two: the Excel Way
 - Download Group Assigner's Excel template
 - Open it on your desktop
 - Paste your class list into the template
 - Upload ...





Kellogg Group Assigner

Group Roster

Negotiating with Doug!

 ?

[Import class roster from Excel file](#) ?

Step 1

Please ensure that your class roster is in a first name last name format in a single column. The first and last name should be separated by a space (no commas). If your class is currently in two columns, you can merge columns together in Excel by entering the formula =FIRSTNAMECOLUMN&" "&LASTNAMECOLUMN in a third column (for example =C2&" "&D2) and then drag the length of the column to copy this formula down.

Step 2

Download the Excel Template by right-clicking [this link](#) and selecting "Save As"

Step 3

Locate the Excel template on your hard drive and open the file

Step 4

Copy the column from the source document. In the Excel template, select the first yellow cell (C2) and then select Edit->Paste Special->Values

Step 5

Save and close the Excel template

Step 6

Upload the file

[Use numbers only](#) ?

 students

Easy to Use!

- Step 1: Load your class list into Group Assigner
- There are two ways to do this
- Two: the Excel Way
 - Download Group Assigner's Excel template
 - Open it on your desktop
 - Paste your class list into the template
 - Upload, and there it is!

Group Assigner[My Courses](#)[Edit Subscription](#)[Help](#)[Log Out](#)**Kellogg Group Assigner****Group Roster***Negotiating with Doug!*

Bradbury, Jacob	Update	Delete
Briones, Elena	Update	Delete
Canavor, Victoria	Update	Delete
Carrier, Julie Ann	Update	Delete
Ciafone, Christina	Update	Delete
Donahoe, Ellen	Update	Delete
Feinberg, Stephen	Update	Delete
Frysinger, Krista	Update	Delete
Gordon, Julie Anne	Update	Delete
Hata, Akio	Update	Delete
Hougum, Robin	Update	Delete
Kamada, Takeo	Update	Delete
Kapadia, Rajan	Update	Delete
Klein, Alexander	Update	Delete
Le Binh, Khai	Update	Delete
Matsuo, Toshiya	Update	Delete
Matsuyama, Itaru	Update	Delete
Matthews, Michael	Update	Delete
Mikulski, Lauren	Update	Delete
Nelson, Katherine	Update	Delete
Obuchi, Fuminari	Update	Delete
...	Update	Delete

Easy to Use!

Now that you're set up, it's on to step two:

Easy to Use!

Now that you're set up, it's on to step two:



Putting Group Assigner to work.

Easy to Use!

- Step 2: Name the first exercise

Easy to Use!

- Step 2: Name the first exercise
 - Called a “Grouping”

        **Dispute Resolution Research Center**[Center Info](#) [Teaching Materials](#) [Education](#) [Research](#) [Contact](#) [Kellogg Home](#)**Group
Assigner****My Courses**[Edit
Subscription](#)[Help](#)[Log Out](#)**Kellogg Group Assigner****Help****Create New Grouping***Negotiating with Doug!*Grouping
name:Number of
Groups:

(Note: Please be patient. This query may take some time to complete.)

Relationship Matrix

To download the Relationship Matrix, right click the link below and choose "Save Target As..."

Download**Current Groupings***None*

©2002 Kellogg School of Management; ©2007 Jonathan Miller

Easy to Use!

- Step 2: Name the first exercise

Important side note:

Easy to Use!


- Step 2: Name the first exercise

Important side note: You don't have to use DRRC exercises with Group Assigner (but we certainly wouldn't mind)

Easy to Use!

- Step 2: Name the first exercise
 - Called a “Grouping”

In this example we are using the Carter Racing exercise.



Dispute Resolution Research Center

Scholarship International Partnership teamwork leadership

[Center Info](#) [Teaching Materials](#) [Education](#) [Research](#) [Contact](#) [Kellogg Home](#)

Group Assigner

My Courses

Edit Subscription

Help

Log Out

Kellogg Group Assigner

Help

Create New Grouping
Negotiating with Doug!

Grouping name:

Number of Groups:

(Note: Please be patient. This query may take some time to complete.)

Relationship Matrix

To download Relationship Matrix, right click the link below and choose "Save Target As..."

Download

Current Groupings
None

Easy to Use!

- Step 2: Name the first exercise
- Specify the number of groups you would like for this exercise

Easy to Use!

- Step 2: Name the first exercise
- Specify the number of groups you would like for this exercise

Carter Racing calls for groups of three, so with our class list of 36 students, we would want 12 groups.



Dispute Resolution Research Center

Scholarship International Partnership teamwork leadership

[Center Info](#) [Teaching Materials](#) [Education](#) [Research](#) [Contact](#) [Kellogg Home](#)

Group Assigner

My Courses

Edit Subscription

Help

Log Out

Kellogg Group Assigner

Help

Create New Grouping
Negotiating with Doug!

Grouping name:

Number of Groups:

(Note: Please be patient. This query may take some time to complete.)

Relationship Matrix
To download the Relationship Matrix, right click the link below and choose "Save Target As..."

Download

Current Groupings
None

Easy to Use!

- Step 2: Name the first exercise
- Specify the number of groups you would like for this exercise
- Click “Create”

Scholarship teamwork
International Partnership

Dispute Resolution Research Center

Center Info Teaching Materials Education Research Contact Kellogg Home

Kellogg
School of Management

Group Assigner

My Courses

Edit Subscription

Help

Log Out

Kellogg Group Assigner

Help

Create New Grouping
Negotiating with Doug!

Grouping name:

Number of Groups:

(Note: Please be patient. This query may take some time to complete.)

Relationship Matrix

To download Relationship Matrix, right click the link below and choose "Save Target As..."

Download

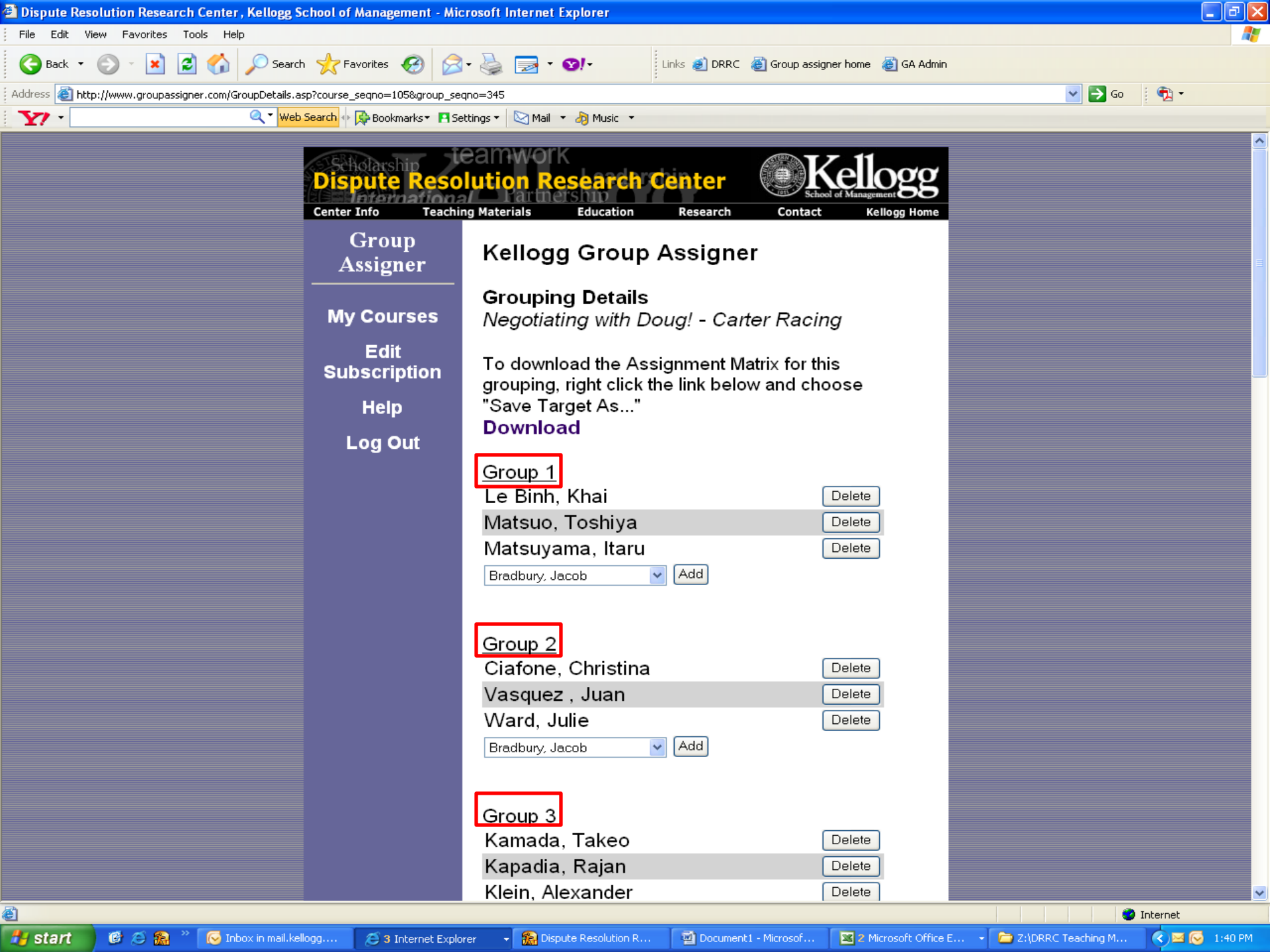
Current Groupings
None

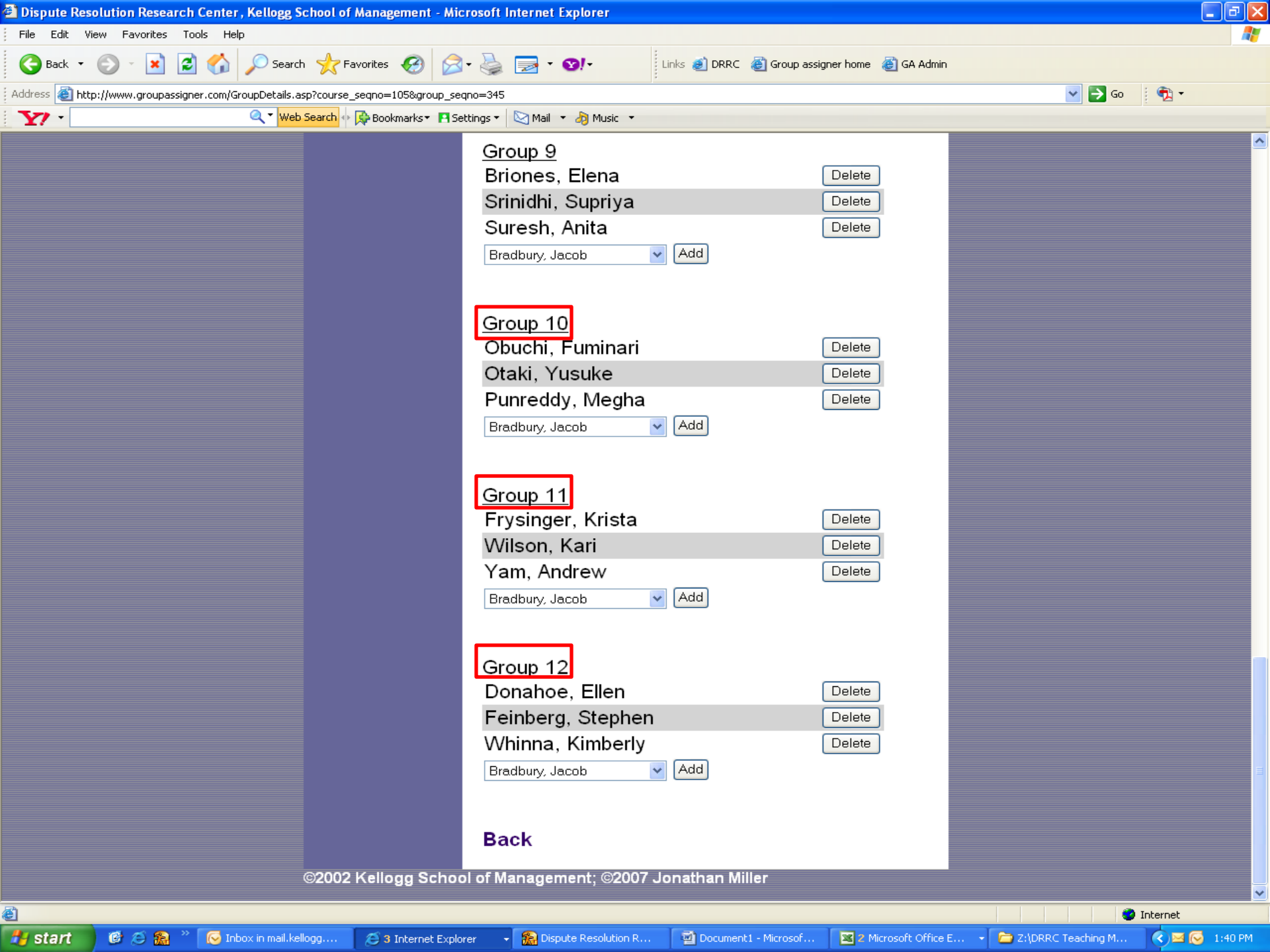
©2002 Kellogg School of Management; ©2007 Jonathan Miller

Easy to Use!

- Step 2: Name the first exercise
- Specify the number of groups you would like for this exercise
- Click “Create”

And there's your class, divided up into groups.





Group 9

Briones, Elena	Delete
Srinidhi, Supriya	Delete
Suresh, Anita	Delete
Bradbury, Jacob	Add

Group 10

Obuchi, Fuminari	Delete
Otaki, Yusuke	Delete
Punreddy, Megha	Delete
Bradbury, Jacob	Add

Group 11

Frysinger, Krista	Delete
Wilson, Kari	Delete
Yam, Andrew	Delete
Bradbury, Jacob	Add

Group 12

Donahoe, Ellen	Delete
Feinberg, Stephen	Delete
Whinna, Kimberly	Delete
Bradbury, Jacob	Add

[Back](#)

Easy to Use!

- Step 2: Name the first exercise
- Specify the number of groups you would like for this exercise
- Click “Create”
- You can download the resulting groups into Excel and format as needed.

Carter Racing Assignment.csv - Microsoft Excel

Home Insert Page Layout Formulas Data Review View

Normal Page Layout Page Break Preview Custom Views Full Screen

Workbook Views

☒ Ruler ☒ Formula Bar ☒ Gridlines ☒ Headings ☐ Message Bar

Show/Hide

Zoom 100% Zoom to Selection

Zoom

New Window Arrange All Freeze Panes Hide Unhide

Split View Side by Side Synchronous Scrolling Reset Window Position

Window

Save Workspace Switch Windows

Macros

	A	B	C	D	E	F	G
1	Group 1	Le Binh; Khai	Matsuo; Toshiya	Matsuyama; Itaru			
2	Group 2	Ciafone; Christina	Vasquez ; Juan	Ward; Julie			
3	Group 3	Kamada; Takeo	Kapadia; Rajan	Klein; Alexander			
4	Group 4	Ramirez Garcia; Fernand	Sagawa; Shigeto	Salzman; Michael			
5	Group 5	Bradbury; Jacob	Sanchez Ruiz; Francisco	Singh; Harsher			
6	Group 6	Matthews; Michael	Mikulski; Lauren	Nelson; Katherine			
7	Group 7	Gordon; Julie Anne	Hata; Akio	Hougum; Robin			
8	Group 8	Canavor; Victoria	Carrier; Julie Ann	Tilzer; Nicole			
9	Group 9	Briones; Elena	Srinidhi; Supriya	Suresh; Anita			
10	Group 10	Obuchi; Fuminari	Otaki; Yusuke	Punreddy; Megha			
11	Group 11	Frysinger; Krista	Wilson; Kari	Yam; Andrew			
12	Group 12	Donahoe; Ellen	Feinberg; Stephen	Whinna; Kimberly			
13							
14							
15							
16							
17							
18							
19							
20							
21							
22							
23							
24							
25							

Easy to Use!

- Ready to assign students for the second exercise?

Easy to Use!

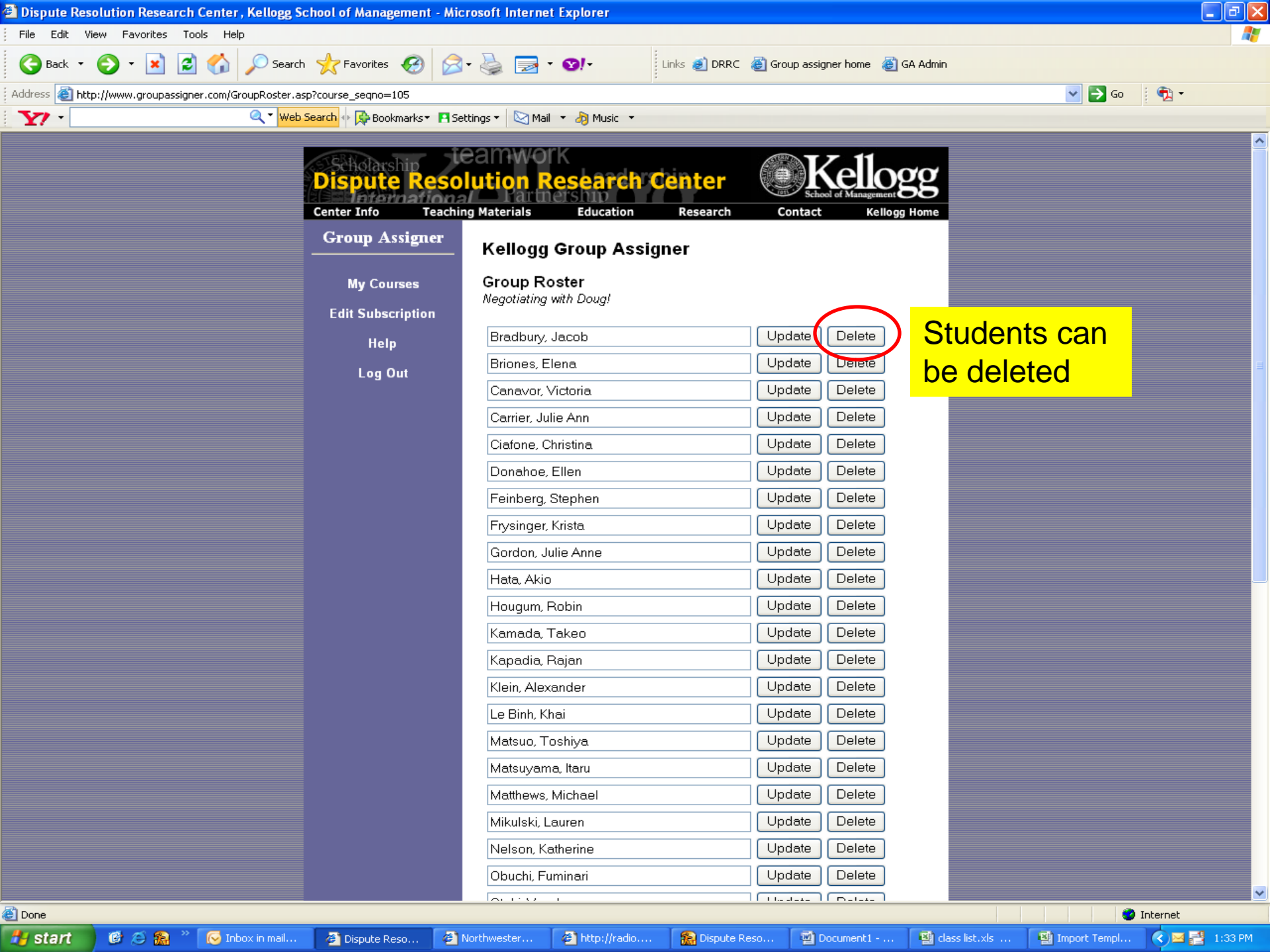
- Ready to assign students for the second exercise?
- But wait! What if your enrollment changes?

Easy to Use!

- Ready to assign students for the second exercise?
- But wait! What if your enrollment changes?
 - Drop?
 - Add?

Easy to Use!

- Ready to assign students for the second exercise?
- But wait! What if your enrollment changes?
 - Drop?
 - Add?
- No problem! Group Assigner can handle it.



Dispute Resolution Research Center



Center Info Teaching Materials Education Research Contact Kellogg Home

Group Assigner

My Courses

Edit Subscription

Help

Log Out

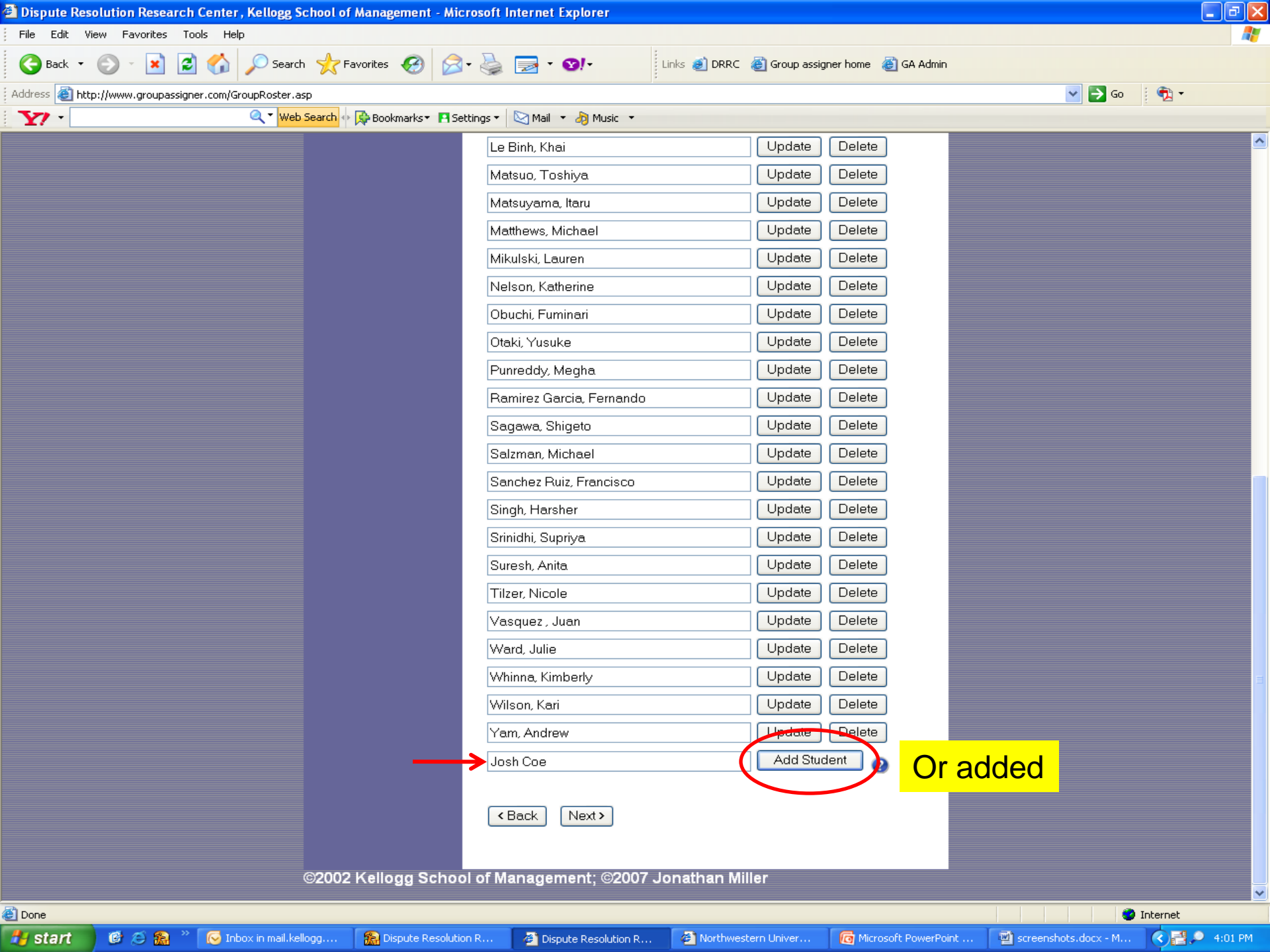
Kellogg Group Assigner

Group Roster

Negotiating with Doug!

Bradbury, Jacob	Update	Delete
Briones, Elena	Update	Delete
Canavor, Victoria	Update	Delete
Carrier, Julie Ann	Update	Delete
Ciafone, Christina	Update	Delete
Donahoe, Ellen	Update	Delete
Feinberg, Stephen	Update	Delete
Frysinger, Krista	Update	Delete
Gordon, Julie Anne	Update	Delete
Hata, Akio	Update	Delete
Hougum, Robin	Update	Delete
Kamada, Takeo	Update	Delete
Kapadia, Rajan	Update	Delete
Klein, Alexander	Update	Delete
Le Binh, Khai	Update	Delete
Matsuo, Toshiya	Update	Delete
Matsuyama, Itaru	Update	Delete
Matthews, Michael	Update	Delete
Mikulski, Lauren	Update	Delete
Nelson, Katherine	Update	Delete
Obuchi, Fuminari	Update	Delete
...	Update	Delete

Students can be deleted



Le Binh, Khai	Update	Delete
Matsuo, Toshiya	Update	Delete
Matsuyama, Itaru	Update	Delete
Matthews, Michael	Update	Delete
Mikulski, Lauren	Update	Delete
Nelson, Katherine	Update	Delete
Obuchi, Fuminari	Update	Delete
Otaki, Yusuke	Update	Delete
Punreddy, Megha	Update	Delete
Ramirez Garcia, Fernando	Update	Delete
Sagawa, Shigeto	Update	Delete
Salzman, Michael	Update	Delete
Sanchez Ruiz, Francisco	Update	Delete
Singh, Harsher	Update	Delete
Srinidhi, Supriya	Update	Delete
Suresh, Anita	Update	Delete
Tilzer, Nicole	Update	Delete
Vasquez, Juan	Update	Delete
Ward, Julie	Update	Delete
Whinna, Kimberly	Update	Delete
Wilson, Kari	Update	Delete
Yam, Andrew	Update	Delete
Josh Coe	Add Student	

Or added

Easy to Use!

- Now you are ready to assign students for the second exercise

Easy to Use!

- Now you are ready to assign students for the second exercise
 - Name the exercise

Easy to Use!

- Now you are ready to assign students for the second exercise
 - Name the exercise

For this example we'll use the Moms.com exercise, which calls for groups of two.

Easy to Use!

- Now you are ready to assign students for the second exercise
 - Name the exercise
 - Specify the number of groups you'd like

Easy to Use!

- Now you are ready to assign students for the second exercise
 - Name the exercise
 - Specify the number of groups you'd like

(in our class of 36, we'd have 18 groups of two)

Scholarship teamwork
Dispute Resolution Research Center
International Partnership

Kellogg
School of Management

Center Info Teaching Materials Education Research Contact Kellogg Home

Group Assigner

My Courses

Edit Subscription

Help

Log Out

Kellogg Group Assigner

Help

Create New Grouping

Negotiating with Doug!

Grouping name:

Number of Groups:

(Note: Please be patient. This query may take some time to complete.)

Relationship Matrix

To download Relationship Matrix, right click the link below and choose "Save Target As..."

Download

Current Groupings

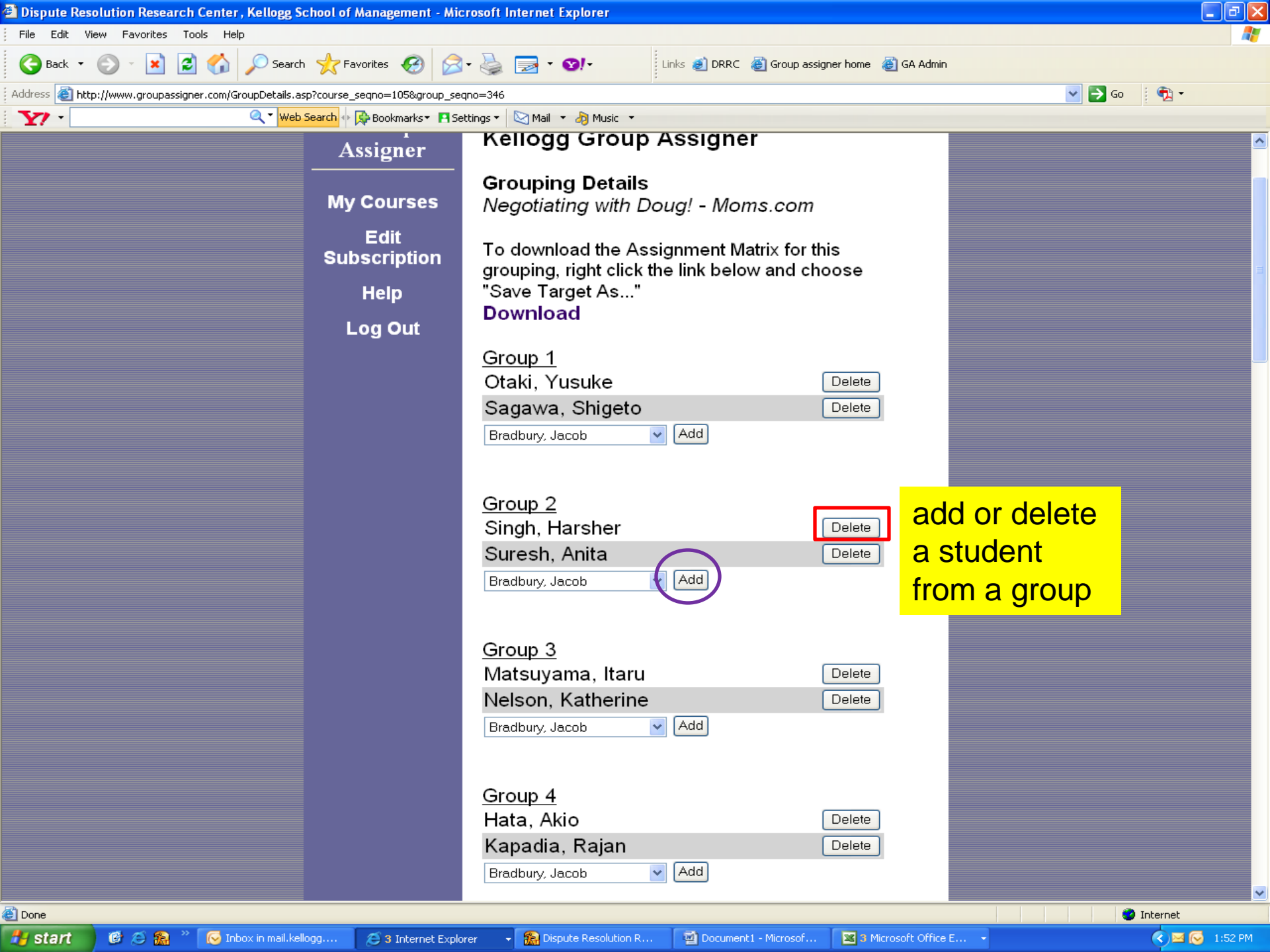
Carter Racing	<input type="button" value="View"/>	<input type="button" value="Update"/>	<input type="button" value="Delete"/>
18			

Easy to Use!

- Now you are ready to assign students for the second exercise
 - Name the exercise
 - Specify the number of groups you'd like
 - Click “Create”

Easy to Use!

- Now you are ready to assign students for the second exercise
 - Name the exercise
 - Specify the number of groups you'd like
 - Click “Create”
 - You can also change the groupings around however you want



Assigner

My Courses

Edit
Subscription

Help

Log Out

Kellogg Group Assigner

Grouping Details

Negotiating with Doug! - Moms.com

To download the Assignment Matrix for this grouping, right click the link below and choose "Save Target As..."

Download

Group 1

Otaki, Yusuke

Delete

Sagawa, Shigeto

Delete

Bradbury, Jacob

Add

Group 2

Singh, Harsher

Delete

Suresh, Anita

Delete

Bradbury, Jacob

Add

Group 3

Matsuyama, Itaru

Delete

Nelson, Katherine

Delete

Bradbury, Jacob

Add

Group 4

Hata, Akio

Delete

Kapadia, Rajan

Delete

Bradbury, Jacob

Add

add or delete
a student
from a group

Easy to Use!

There's also a feature called the
Relationship Matrix...

**Group
Assigner**

My Courses

**Edit
Subscription**

Help

Log Out

Kellogg Group Assigner

Help

Create New Grouping

Negotiating with Doug!

Grouping
name:

Number of
Groups:

Create

(Note: Please be patient. This query may take some time to complete.)

Relationship Matrix

To download the Relationship Matrix, right click the link below and choose "Save Target As..."

Download

Current Groupings

None

< Back

Easy to Use!

The Relationship Matrix...

... will show you how often the students have negotiated with each other



RelationshipMatrix_61

RelationshipMatrix_61.csv - Microsoft Excel

Home Insert Page Layout Formulas Data Review View

Clipboard Font Alignment Number Styles Cells Editing

Calibri 11 A A

B I U Wrap Text Merge & Center

General \$ % .00 .00

Conditional Formatting as Table Cell Styles

Insert Delete Format

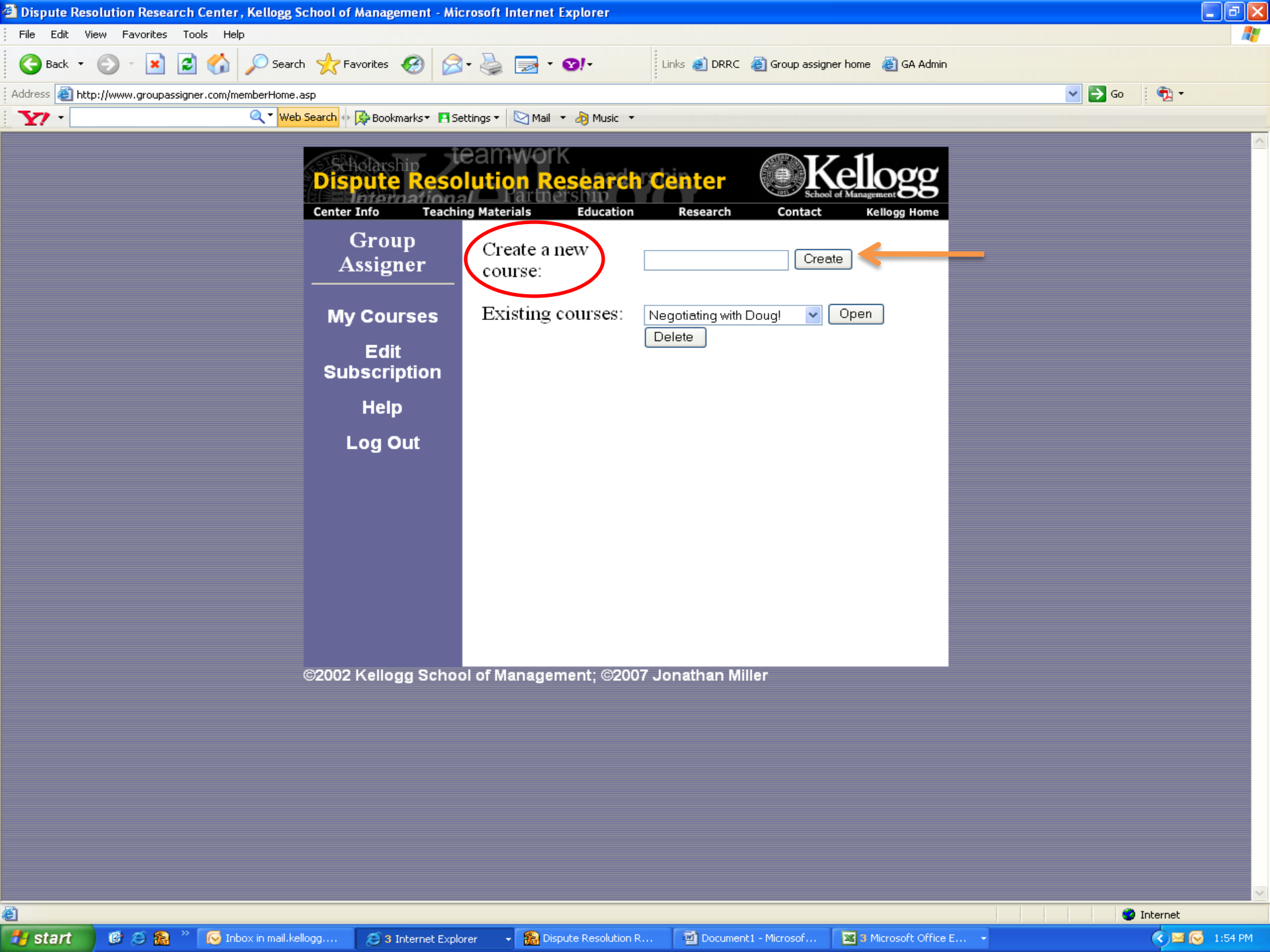
AutoSum Fill Clear Sort & Find & Select

	A	B	C	D	E	F	G	H	I	J	K	L	M	N	O	P	Q	R	S	
1		A K Nayya	A K Pal	A K Sinha	A K Vasud	Adesh Sax	Ajay Malh	Anand Sar	C RajaGop	D K Pejatl	D R Saraf	Debdutta	G C Saxen	Hemant A	M H Khora	M L Naray	Nari Kalw	Neeraj Bh	P P Sengu	Par
2	A K Nayya	0	1	0	1	0	0	1	0	0	0	0	1	0	0	1	1	0	1	0
3	A K Pal	1	0	1	0	0	0	1	1	1	0	1	0	1	0	0	1	0	0	0
4	A K Sinha	0	1	0	1	1	0	0	1	0	0	0	1	1	1	0	0	0	1	1
5	A K Vasud	1	0	1	0	1	0	0	1	1	0	0	1	0	1	1	1	0	0	0
6	Adesh Sax	0	0	1	1	0	0	1	1	0	0	0	0	1	1	0	0	1	1	1
7	Ajay Malh	0	0	0	0	0	0	0	0	1	1	1	1	1	0	1	0	0	1	1
8	Anand Sar	1	1	0	0	1	0	0	1	1	0	1	1	0	0	0	0	1	0	0
9	C RajaGop	0	1	1	1	1	0	1	0	1	1	1	0	0	1	0	1	1	1	1
10	D K Pejatl	0	1	0	1	0	0	1	1	0	1	1	0	0	1	1	0	0	1	1
11	D R Saraf	0	0	0	0	0	1	0	1	1	0	1	0	1	1	1	0	0	1	1
12	Debdutta	0	1	0	0	0	1	1	1	1	1	0	0	0	0	1	0	0	0	0
13	G C Saxen	1	0	1	1	0	1	1	0	0	0	0	0	0	0	0	0	1	0	0
14	Hemant A	0	1	1	0	1	1	0	0	1	0	0	0	0	0	0	1	0	0	0
15	M H Khora	0	0	1	1	1	0	0	1	1	1	0	0	0	0	0	1	1	0	0
16	M L Naray	1	0	0	1	0	1	0	0	1	1	1	0	0	0	0	1	1	1	1
17	Nari Kalw	1	1	0	1	0	0	0	1	0	0	0	0	1	1	1	0	1	1	1
18	Neeraj Bh	1	0	0	0	1	0	1	1	0	0	0	1	0	1	1	1	0	1	1
19	P P Sengu	0	0	1	0	1	1	0	1	1	1	0	0	0	0	1	1	1	0	0
20	Partha Sar	1	1	0	0	0	1	2	1	1	0	1	1	0	1	0	0	1	0	0
21	R K Radha	0	1	0	0	1	0	0	0	1	1	1	1	1	0	1	1	0	1	1
22	Rajeev Ga	0	0	1	1	1	1	1	1	0	1	1	0	1	1	0	1	0	0	0
23	Ravindra A	1	1	0	1	0	1	1	0	0	0	1	0	0	0	1	1	0	1	1
24	S Asokan	1	0	0	1	1	1	0	1	1	0	1	1	0	1	0	0	1	0	0
25	S K Bysani	0	0	1	0	0	2	1	0	0	1	1	0	1	1	0	0	1	0	0
26	S P Benah	1	0	1	1	0	1	1	0	1	0	1	1	0	0	0	0	0	0	0
27	S S Arani	1	1	1	0	0	0	1	0	0	0	1	1	1	0	0	1	0	0	0
28	Sridhar Vi	1	0	0	0	1	1	1	1	0	0	0	1	0	0	1	0	1	1	1
29	V C Iyer	0	1	1	1	0	0	0	0	1	1	0	0	0	1	1	1	1	1	1
30	V Srinivas	1	1	0	0	0	0	0	0	0	1	0	1	1	1	0	1	1	0	0
31	Vinnie Vy	0	0	1	1	1	0	0	0	1	1	0	1	1	0	1	0	0	1	1
32	Vishal Loh	0	1	0	0	1	1	0	0	0	0	1	1	1	0	0	0	0	1	1

In this example, over the course of a semester, rarely has a student been assigned to the same classmate more than once

Easy to Use!

When it's time to get started on your next course, Group Assigner makes that easy, too.



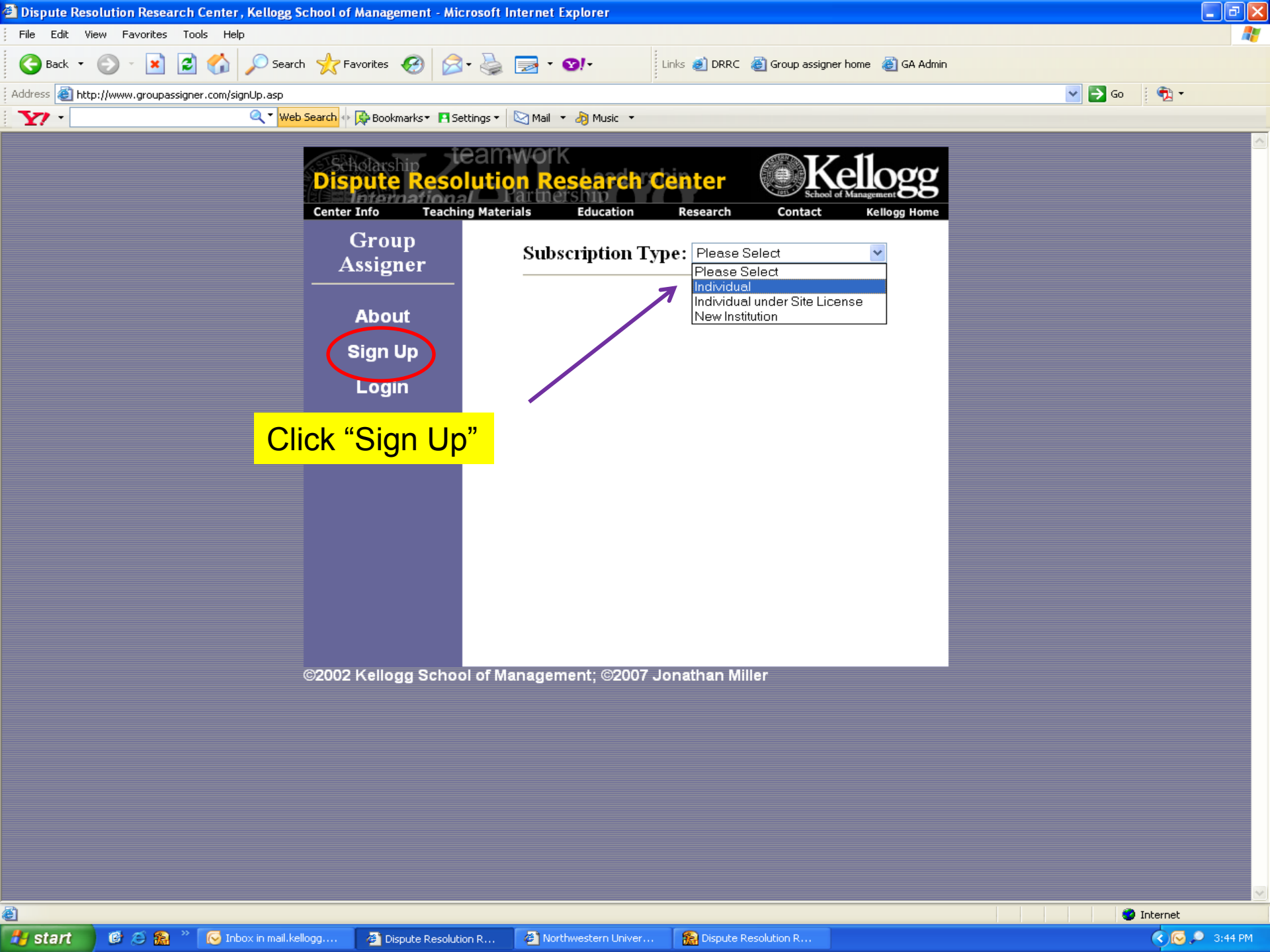
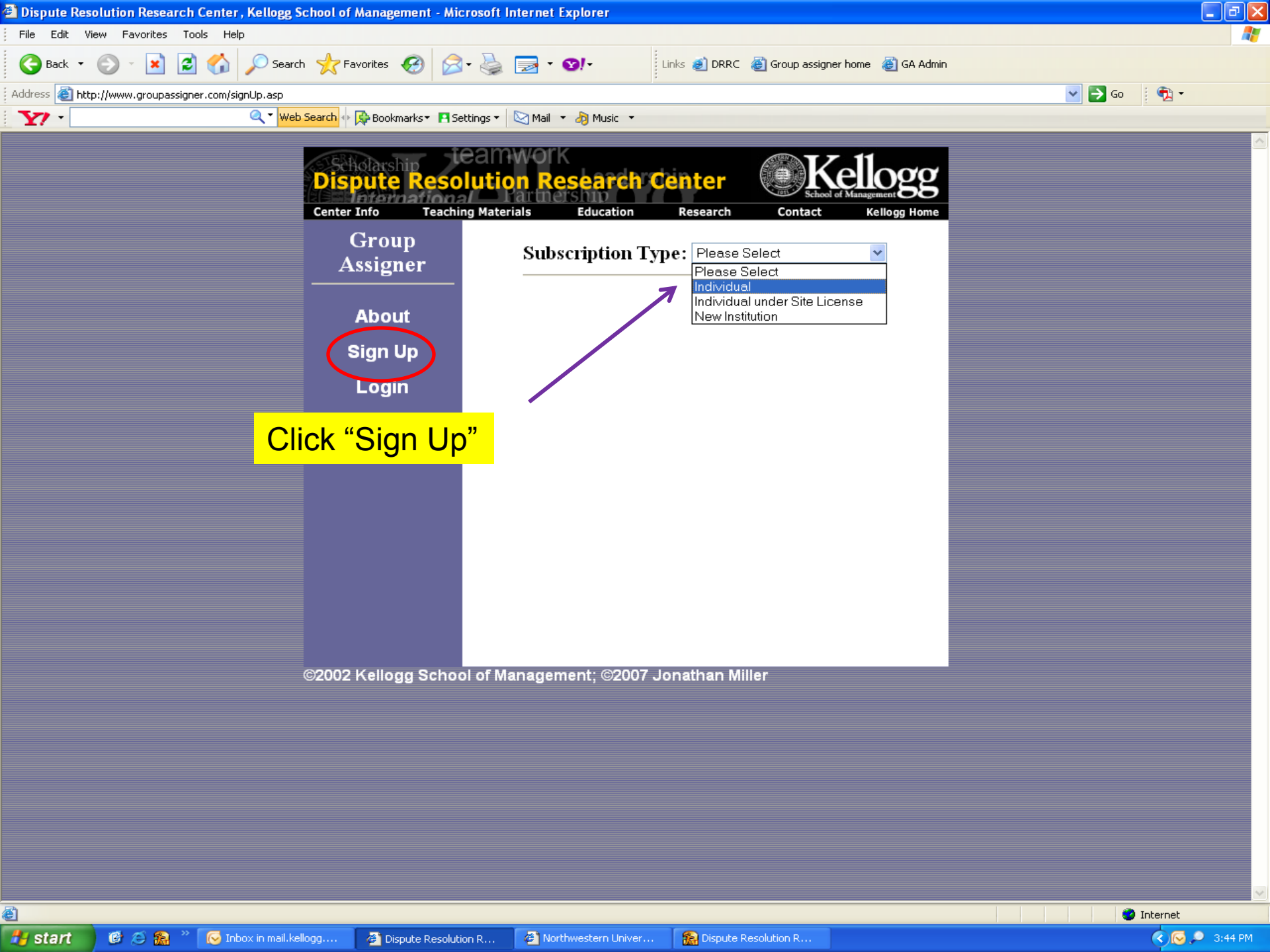
Easy to Use!

Easy to Use!

And Easy to Sign up!

Easy to Sign up!

Just go to groupassigner.com



**Group
Assigner****About**
Sign Up
Login**Subscription Type:** Individual **Subscriber Information:**

First Name: Doug

Last Name: Foster

Company: Northwestern University

Department: DRRC

Email:

Phone: 847-491-8068

Address: 2001 Sheridan Rd

City: Evanston

State: Illinois

ZIP/Postal Code: 60201

Country: USA

Password: ••••••

Retype Password: ••••••

Billing Information: ☒ if same, check here

Contact name: Doug Foster

Company: Northwestern University

Department: DRRC

Email:

Phone: 847-491-8068

Address: 2001 Sheridan Rd

City: Evanston

State: Illinois

ZIP/Postal Code: 60201

Country: USA

Fill in some
information

Pages

Comments

Dispute Resolution Research Center

Group Assigner Order Form

Subscriber Information	Billing Information
Name: Doug Foster	Contact Name: Doug Foster
Company/Inst.: Northwestern University	Company/Inst.: Northwestern University
Dept/Title: DRRC	Dept/Title: DRRC
Address: 2001 Sheridan Rd	Address: 2001 Sheridan Rd
City: Evanston	City: Evanston
State: IL	State: IL
ZIP: 60201	ZIP: 60201
Country: USA	Country: USA
Phone: 847-491-1234	Phone: 847-491-1234
Email: [REDACTED]	Email: [REDACTED]

Order Group Assigner

Type of Subscription:

☐ Individual: one year, one instructor, five classes, \$75.00

☐ Institution: one year, 15 instructors, five classes each, \$750.00

Payment Method

☐ I enclosed a check/money order for \$_____ made payable to the DRRC in US funds drawn on a US bank.

☐ Invoice my billing contact for the amount due.

☐ Please charge my Visa, MasterCard, or American Express


Note: DRRC charges will appear on your credit card statement as NU Kellogg - DRRC077

Card #: _____ Expiration date: _____

Signature: _____

Please fax this form to the DRRC at 847-467-5700 or mail to the address below

Within 48 hours of receipt, you will receive by email the DRRC's Group Assigner web address, instructions, your access code, and your license expiration date.



Dispute Resolution Research Center - Kellogg School of Management - Northwestern University
2001 Sheridan Road - Levee Hall 371 - Evanston, Illinois 60208
Telephone: 847-491-8068 - Fax: 847-467-5700 - drcc@kellogg.northwestern.edu - www.kellogg.northwestern.edu/drcc

Attachments

And send us your order form

Group
Assigner

My Courses

Edit
Subscription

Help

Log Out

Current account balance:

Member Since	Account Type	Account Expiration	Classes remaining
11/21/2008	Individual	11/21/2009	5

If you want to renew your account, please contact the **administrator**

Edit profile:

First Name:

Last Name:

Email:

Phone:

Address:

City:

State:

ZIP Code:

New Password:

Retype New Password:

Old Password (for verification):

You can also change
your contact information
and password any time.

What Group Assigner Does

What Group Assigner Does

- You can use Group Assigner with any set of exercises!

What Group Assigner Does

- You can use Group Assigner with any set of exercises!
- It saves you tons of time

What Group Assigner Does

- You can use Group Assigner with any set of exercises!
- It saves you tons of time
- And cuts down on complaints, like, *“I’ve seen her 3 times already this quarter!”*

But what does it cost?

But what does it cost?

- Price
 - \$75 for an individual license

But what does it cost?

- Price
 - \$75 for an individual license
 - good for five classes

But what does it cost?

- Price
 - \$75 for an individual license
 - good for five classes
 - good for a year from opening date

But what does it cost?

- Price
 - \$75 for an individual license
 - good for five classes
 - good for a year from opening date
 - \$750 for an institutional license

But what does it cost?

- Price
 - \$75 for an individual license
 - good for five classes
 - good for a year from opening date
 - \$750 for an institutional license
 - good for 15 faculty members

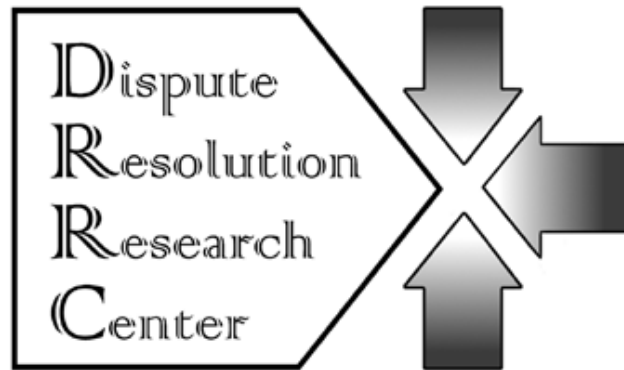
But what does it cost?

- Price
 - \$75 for an individual license
 - good for five classes
 - good for a year from opening date
 - \$750 for an institutional license
 - good for 15 faculty members
 - good for 5 classes each

But what does it cost?

- Price
 - \$75 for an individual license
 - good for five classes
 - good for a year from opening date
 - \$750 for an institutional license
 - good for 15 faculty members
 - good for 5 classes each
 - good for a year from opening date

Questions?



Contact DRRC at

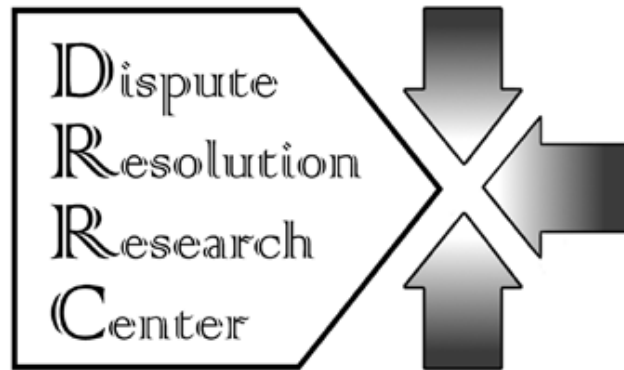
drrc@kellogg.northwestern.edu

Phone: 847-491-8068

Fax: 847-467-5700

kellogg.northwestern.edu/drrc

groupassigner.com



Thank you!

drrc@kellogg.northwestern.edu

Phone: 847-491-8068

Fax: 847-467-5700

kellogg.northwestern.edu/drrc

groupassigner.com