# Synchronicity, instant messaging, and performance among financial traders

## Serguei Saavedra<sup>a,b</sup>, Kathleen Hagerty<sup>b</sup>, and Brian Uzzi<sup>a,b,1</sup>

<sup>a</sup>Northwestern Institute on Complex Systems and <sup>b</sup>Kellogg School of Management, Northwestern University, Evanston, IL 60208

Edited by Simon A. Levin, Princeton University, Princeton, NJ, and approved February 2, 2011 (received for review December 8, 2010)

Successful animal systems often manage risk through synchronous behavior that spontaneously arises without leadership. In critical human systems facing risk, such as financial markets or military operations, our understanding of the benefits associated with synchronicity is nascent but promising. Building on previous work illuminating commonalities between ecological and human systems, we compare the activity patterns of individual financial traders with the simultaneous activity of other traders-an individual and spontaneous characteristic we call synchronous trading. Additionally, we examine the association of synchronous trading with individual performance and communication patterns. Analyzing empirical data on day traders' second-to-second trading and instant messaging, we find that the higher the traders' synchronous trading is, the less likely they are to lose money at the end of the day. We also find that the daily instant messaging patterns of traders are closely associated with their level of synchronous trading. This result suggests that synchronicity and vanguard technology may help traders cope with risky decisions in complex systems and may furnish unique prospects for achieving collective and individual goals.

collective human behavior | social networks | crowds | data mining

**S**ynchronous behavior has been found to enhance individual and group performance across a variety of domains even though the individuals may make no conscious effort to coordinate their behavior (1–6). Similarly, in systems of collaboration and competition, synchronous behavior can elude simple associations with individual benefits (5, 7–9). Cicadas that chirp simultaneously with others find the best balance between risk and reward (10). Cicadas that chirp in advance or in delay of the full chorus relish the best chances of finding a mate but may suffer the greatest risk of being spotted by a predator (8, 9). Congruently timed humans' actions have been surmised to provide potential benefits revealed by the meaningful coincidence of synchronous behavior (1, 11–15). For instance, it has been found that simultaneous discoveries, or the times when multiple individuals arrive at a similar conclusion simultaneously, are collective evidence that a solution is valid (11, 12, 14).

In this paper, we studied the association between individual performance and the simultaneous activity patterns followed by independent decision makers under risk. These conditions exist in many high-frequency decision contexts but are uniquely well documented in financial systems (16), where continuous change in information creates recurring uncertainty about when to trade and the second-to-second actions of financial traders are recorded (17, 18). Reducing the risk of losing money is the essence of trading (17, 19–21). Over time the risks of trading can decrease as information is disambiguated. However, as this happens, the increasing certainty of information is incorporated into lowreturn prices. Thus, racing to be the first to discover the right time to trade is the critical problem to be solved (20, 21). By analogy, this optimal timing may represent the mating sweet spot observed for cicadas. Chirp in the sweet spot and the chance of mating/returns is relatively high and that of predation/losses is relatively low. This idea suggests that as separate traders disambiguate their local view of news, they can spontaneously and

simultaneously react as a group, without intention to coordinate, producing a synchronous behavior that might reveal the right time to trade in the market. Here, we tested whether traders' performance is relatively better when trading simultaneously with other traders—an individual and spontaneous characteristic we call synchronous trading.

Additionally, traders need to assess whether information is positive or negative for a stock, the potential magnitude of the information's impact, and the degree to which the information is already reflected in the price (20, 22). Social corroboration is key to making these assessments (19, 23, 24). It reduces cognitive overload and ambiguity when diverse views converge on a common interpretation (12, 14) and typically takes place among persons tied through social network relations (25). We tested whether daily instant messaging patterns of traders are associated with the rise of synchronous trading. We believe our results can have broad implications for understanding fast collective action solutions to decision making under uncertainty.

### **Empirical Setting**

We observed all of the second-to-second trades and instant messages of all 66 stock day traders in a typical trading firm from September 2007 to February 2009 (*Materials and Methods*). These day traders traded only stocks and made >1 million trades. A total of 98.8% of their trades are live, noncomputerized trades (computerized trades were omitted from the analysis). Day traders typically do not hold stocks for >1 d. They typically enter and fully exit all their positions daily, which creates a standardized measure of performance: whether the trader made or lost money at the end of each day. On average, these traders make money on just 55% of their trades.

Despite sitting in the same firm, these traders generally trade independently rather than in teams because they typically trade different stocks. One trader might trade high tech, one trader health care, another trader autos, and so on. Trading different stocks helps them diversify the firm's holdings, exploit their specialized sector knowledge, and avoid trading against each other. This process means that traders have little incentive to simply mimic each other's trades or trading behavior. Nevertheless, despite trading different stocks, traders do process common market information. Common information includes Federal Reserve announcements, new job figures, housing market change, speculations about bankruptcies, or other global socio-economic data that traders attempt to disambiguate by exchanging information with others as they endeavor to discover the right time to trade (17, 19). A key form of information exchange here, and increasingly in other human complex systems, is instant messaging (26). Instant messages among traders and their network are based on elective relationships. Traders have the autonomy to commu-

Author contributions: S.S. and B.U. designed research; S.S. and B.U. performed research; S.S. and B.U. contributed new reagents/analytic tools; S.S., K.H., and B.U. analyzed data; and S.S. and B.U. wrote the paper.

The authors declare no conflict of interest.

This article is a PNAS Direct Submission.

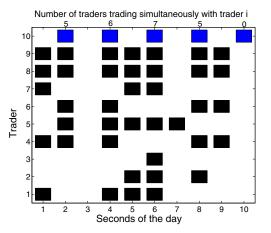
<sup>&</sup>lt;sup>1</sup>To whom correspondence should be addressed. E-mail: uzzi@northwestern.edu.

nicate with persons of their choice. Hence, they are hierarchical ties in which orders are dictated from managers to subordinates. Within the communications, information is both professional and personal. Typical information includes interpretations of market news, expectations of where the market might be moving, rumors, and forms of personal information commonly exchanged among business friends (27).

Managers at the firm confirmed that the content of these traders' messages included information consistent with the content found in other research (27). All of the traders in the firm exchanged instant messages throughout the day with their network. Instant messages were sent and received from their terminals or mobile devices. By federal law all instant messages tied to trading go through the firm's capture system. The importance of instant messages to these traders is substantiated by the intensity of its use. We analyzed the full population of >2 million instant messages that our traders exchanged with their network of contacts in the industry.

#### Results

Synchronous Trading. To measure the synchronous trading of each trader with other traders, we defined a measure that quantifies the extent to which an individual's specific selection of time to trade is the same as the selection of other traders. To compare the synchronous trading among all traders across our observation period, we quantified the degree to which the number of traders  $T_{ii}$  trading within the same time windows as trader i in day j compares to the same value when randomizing just the trades of trader *i* (Fig. 1). Specifically, this randomization ensures normalizing individual activity, while keeping the trading structure and information heterogeneities of each specific trading day constant (e.g., number of traders, total number and timing of interactions, and number of interactions per trader). Mathematically, we defined synchronous trading as  $s_{ij} = (T_{ij} - \langle T_{ij}^* \rangle)/$  $\sigma_{T_{ii}^*}$ , where  $T_{ij}$  is the observed number of simultaneous traders and  $T_{ii}^*$  and  $\sigma_{T_{ii}^*}$  are the average and SD of simultaneous traders across an ensemble of random replicates within which the trades of trader *i* were randomly shuffled. The greater the degree of a trader *i*'s daily  $s_{ij}$ , the greater her synchronous trading can be, and vice versa. Additionally, we defined the advanced trading  $s_{ij}^{-1}$  and delayed trading  $s_{ij}^{+1}$  in a similar fashion to the synchronous



**Fig. 1.** Calculating synchronous trading. The synchronous trading  $s_{ij}$  of a trader *i* in day *j* (e.g., the trader whose trades are highlighted in blue) is defined as the degree to which the observed number of other traders trading within the same seconds as trader *i* (top values) compares to the same value when randomizing just the trades of that particular trader. For advanced and delayed trading, we calculated the number of other traders trading 1 s late and 1 s early, respectively.

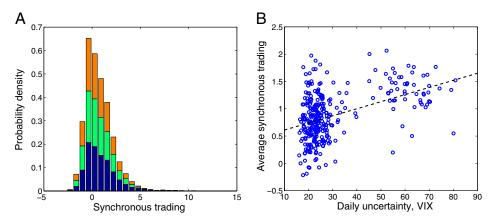
trading at zero-time lag  $s_{ij}$ , but quantified the number of traders trading one window late and one window early, respectively.

We examined multiple time windows and reported the full analysis for 1-s windows. This window size was chosen for the main results for several reasons. First, the 1-s level of resolution comports well with the frenetic information environment and fast reaction time dynamics of modern markets (18). The timescale in which information heterogeneities exist has increasingly shortened with the growth of computerized trading, which now accounts for between 30% and 60% of the trading volume on financial exchanges (18, 20). In computerized trading, preset algorithms trade very large volumes of shares in hundredths of a second, which means that traders must react to market opportunities that appear and disappear on a second-by-second scale. Also consistent with the view that information moves at high speeds in modern markets and that traders react at that level, we found that the traders in this firm do display a propensity to trade on 1-s timescales. The average empirical interval of consecutive 1-s trades is 1.01 with a SD of 0.14. The maximum interval was 9 and it occurred only twice in the data. Similarly, reaction time research has found that human reaction occurs in <1-s time frames (28, 29). Second, we chose the 1-s interval for synchronous trading because it is the finest, most conservative time resolution in our data. Larger than 1-s intervals require a priori knowledge to find the appropriate balance between a window large enough to encapsulate changes in slow, noncomputerized information heterogeneities and yet not so large that unrelated activities appear synchronized because they occur in a large window. Working empirically to estimate this balance, we tested >1-s intervals. We found that our results exist for intervals up to 15 s. This window size seems to be a realistic limit for slower moving types of information and suggests that synchronicity is associated with individual thresholds that range across different information heterogeneities in this complex system (29, 30).

Our examination of the existence of synchronous trading revealed three remarkable findings. First, Fig. 2*A* pools all of our data and shows the probability density of synchronous trading at zero-time lag  $s_{ij}$ , advanced trading  $s_{ij}^{-1}$ , and delayed trading  $s_{ij}^{+1}$ . We observed that synchronous trading is significantly different  $(P < 10^{-3} \text{ using the Kolmogorov-Smirnov test})$  from advanced and delayed trading. Values of  $s_{ij} > 10$  compose 0.03% of the entire data and are due to two traders, who could have better access to information or better reaction times (29, 30). We conservatively omitted these outliers from our statistical analyses and found that our results did not change, confirming that synchronous trading is a special characteristic of collective behavior (2, 4, 8). This result also suggests that timing is a key factor driving the decision of traders and reminds us about the highfrequency changes in the market (18).

Second, Fig. 2*B* shows that the average synchronous trading  $\langle s_{ij} \rangle$  increases with the market's daily uncertainty ( $P < 10^{-4}$  using Markov randomizations), given by the standard market volatility index (VIX) (17). This finding supports the idea that collective behavior is associated with uncertainty as in the case of biological systems (6, 31). The greater the level of uncertainty faced by individuals, the more likely is a collective behavior such as schooling or flocking to arise. These findings suggest a parallel in human systems. As the level of uncertainty in the market increases, the more likely is synchronous behavior to occur. Under high-uncertainty days, the average synchronous trading can increase to  $\langle s_{ij} \rangle \sim 2$ ; i.e., the average synchronous trading of all traders is almost 2 SD higher than that expected by chance.

Third, we found evidence that synchronous trading does not appear to be due to coordination. Unlike coordinated behavior, where pairs or sets of actors consistently align their behavior, synchronous activity commonly displays the opposite pattern (4). We found that 98% of all pairwise correlations between activity



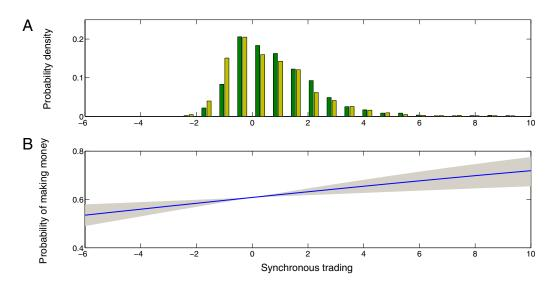
**Fig. 2.** Synchronous trading and uncertainty. (A) The probability density for synchronous trading  $s_{ij}$  (bottom blue bars), advanced trading  $s_{ij}^{-1}$  (middle green bars), and delayed trading  $s_{ij}^{+1}$  (top orange bars) for all traders across the observation period. The bar size is the sum of the three probability values, and colors correspond to the relative contribution each distribution makes to the total sum. We found that synchronous trading is significantly different from advanced and delayed trading ( $P < 10^{-3}$  using the Kolmogorov–Smirnov test). (*B*) The positive association ( $P < 10^{-4}$  using Markov randomizations) between the average synchronous trading  $\langle s_{ij} \rangle$  and level of daily uncertainty in the market, given by the market's standard volatility index (VIX) (17). The dashed line depicts the relationship estimated via a linear regression.

patterns of two different traders are nonsignificant, P > 0.15. This result is probably because no two individuals consistently follow the same strategic behavior and the same two actors are not always correct in their assessments about the market. Similarly, if synchronous trading was driven by coordination, we should observe simultaneous trades of predominantly the same stock (20, 21). However, we find that 96% of our simultaneous trades are of different stocks. Moreover, the trades are of different types: 60% of the simultaneous trades involve both buying and selling activities.

**Individual Performance.** Individual daily performance  $p_{ij}$  can be assessed by whether the trader *i* loses or makes money at the end of the day *j*. Moreover, because the amount of money made by a trader at day's end depends on various factors, such as market volatility, number of stocks traded, and size of trades, a simple

binary outcome variable appropriately standardizes their performance by considering whether the trader lost (\$ < 0) or made money (\$ > 0). This variable is coded as  $p_{ij} = 0$  and  $p_{ij} = 1$ , respectively.

We quantified the relationship between a trader's synchronous trading  $s_{ij}$  and performance  $p_{ij}$  with a logistic regression of the form logit( $p_{ij}$ ) =  $\beta_0 + \beta_1 s_{ij}$  (*Materials and Methods*). We found that synchronous trading  $s_{ij}$  was significantly ( $P < 10^{-3}$ ) and positively associated with a trader's performance (Fig. 3). Using the same logistic analysis, we compared advanced and delayed trading with end-of-day performance  $p_{ij}$ . The results indicate that both advanced and delayed trading are statistically unrelated (P > 0.15) to end-of-day performance. This outcome reveals that synchronous trading, although arising without apparent coordination, indicates a uniquely beneficial time to trade that neither advanced nor delayed trading can reveal.



**Fig. 3.** Individual performance. (*A*) The probability density of synchronous trading for traders that make money (left green bars) and for those that do not (right yellow bars). The two distributions are significantly different considering all values (P = 0.004 using the Kolmogorov–Smirnov test), within -2 and 2 exclusively (P = 0.046 using the Kolmogorov–Smirnov test) and outside -2 and 2 (P = 0.038 using the Kolmogorov–Smirnov test). (*B*) The relationship between synchronous trading  $s_{ij}$  and the probability of making money  $p_{ij}$ . The curve depicts the probability of performance (making money) estimated via a logistic regression (*Materials and Methods*). For any trader under consideration, the probability of making money increases as the synchronous trading increases. The gray region corresponds to the 95% confidence interval.

**Instant Messaging Patterns.** An important proposed contribution of our work is to identify those factors associated with the level of collective human behavior. In biological systems, local communication channels have been identified as a correlate of the rise of synchronous behavior (1, 3, 6, 7, 32). Following this line of reasoning, we found distinctive associations between traders' instant messaging patterns and synchronous trading. First, we found that instant messaging volume is associated with trading volume throughout the day, suggesting a close connection between the two. Pooling all traders' instant messaging (IM) and trade activity over our observation period, Fig. 4*A* shows that IMs have a significant correlation ( $P < 10^{-10}$ ) with trades over the day. On average, IM and trade activity rise rapidly after the 9:30 AM opening bell, peak at 10:00 AM, decline at lunch time, uptick again from 1 to 3:00 PM, and finally decline precipitously at the 4:00 PM closing bell.

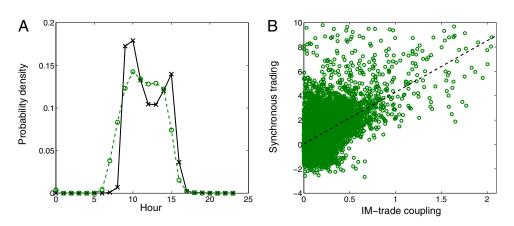
Second, research has shown that collective synchronous activity can arise when a coupling mechanism delays or pauses the timing of individual activities (1-3, 8, 33, 34). For example, cicadas have been found to have an internal clock that stimulates chirping. This clock would induce a cicada to regularly chirp whether it was exposed to the chirps of other cicadas or not. Synchronous chirping arises because the internal and individual chirp activity is delayed by the chirp of another cicada, coupling the timing of the internal chirp with the collective chirps of other cicadas (9). To determine whether instant messages can play a coupling role, we observed whether they were associated with the rise of synchronous trading. As noted above, instant messages play the important function of transferring information that helps traders disambiguate market information, and, because a trader cannot trade and IM at the same time, instant messaging necessarily can delay his or her trades. This result suggests that if we were to compare the observed intensity of synchronous trading of a trader relative to the synchronous trading expected by chance, as we did above, but this time we randomized the trader's trades across all 1-s time windows of the day except those 1-s time windows where there was an instant message, we would expect the intensity of synchronous trading to increase in the presence of nonrandom instant messages. To quantify the IM-trade coupling, we compared the degree to which synchronous trading changes when randomizing a single trader's trades in any second in which an IM was not sent or received. Methodologically, we quantified the IM-trade coupling by  $\theta_{ij} = |s_{ij} - \hat{s}_{ij}|$ , where  $\hat{s}_{ij}$  is the synchronous trading calculated by randomly shuffling over the seconds with no IM activity.

Consistent with our conjectures, we found a positive and significant association ( $P < 10^{-10}$  using Markov randomizations) between the IM-trade coupling  $\theta_{ii}$  and the synchronous trading s<sub>ii</sub> of each trader (Fig. 4B and Materials and Methods). This result reveals that the instant messaging patterns of traders are associated with their trades such that the observed level of synchronous trading increases as the communication pattern is increasingly different from what would be expected by chance. The more nonrandom the instant messaging pattern is, the greater the synchronous trading. This result suggests that the local communication patterns of individuals have an important association with the rise of simultaneous activity, which in turn is associated with their performance. If one assumes that IMs are used to corroborate the meaning of the market throughout the day, then our findings suggest that the increasingly structured communication strategically aims to help each individual trader make a decision about when to trade.

#### Discussion

Synchronicity is a pervasive and mysterious drive in nature (1). In animal, biological, and physical systems synchronicity reduces uncertainty, as when schools of anchovies evade predation, neurons cofire to process complex information, or perturbations reduce noise in physical systems. Synchronicity also apparently arises from local interactions without the aid of centralized leadership. These diverse patterns suggest that synchronicity may also furnish a functional alternative to leadership in complex human systems that face rich information environments.

We examined the association between synchronicity and performance in a complex system. Examining a typical proprietary trading firm wherein the traders individually race to be the first to disambiguate a constant stream of uncertain market information in an effort to make profitable trades, we found that when a stock trader in that firm trades at the same time as other traders in the firm, his or her financial performance is significantly increased. We also found a coupling mechanism; we found that traders' instant message communication patterns are positively associated with the rise of sync. Building on synchronicity principles found in other complex systems, we speculate that the mechanisms underlying these empirical patterns involve rapid information aggregation through instant messaging networks. Because separate traders in the firm have different instant message contacts in the market, each trader samples separate local inferences about the eventual meaning of market information. When these diverse points of view converge, the traders trade in synchronicity such that the synchronous timing of trades reflects



**Fig. 4.** Association between IMs and trading. (A) The probability density of observing any trade (black line) and IM (green dashed line) in each hour on average across the observation period. Approximately 95% of trades and IMs are done between 9:30 AM and 4:00 PM, which corresponds to the main operation hours of the NYSE. (*B*) The empirical relationship ( $P < 10^{-10}$  using Markov randomizations) between the IM-trade coupling  $\theta_{ij}$  and synchronous trading  $s_{ij}$  for all traders across the observation period. The dashed line depicts the association estimated via a linear regression (*Materials and Methods*).

a point of crowd wisdom despite no conscious intention to do so on the part of any individual trader. These mechanisms suggest that synchronicity in human systems reflects some of the same principles found in animal systems, namely that synchronicity appears to arise with attention to local information rather than centralized leadership. In the human system we examine, and in human systems where quick response behavior is likely a mix of being reactive and thoughtful about the information presented, we also purport that the rapid aggregation of local information from diverse points of view plays a role in the performance benefits of the synchronicity we observe. If one assumes that individual traders have their own expertise, training, and assumptions that go into deriving inferences from the market information they process, it suggests that actions consistent with the corroboration of diverse viewpoints are likely to be a better approximation of the true meaning of information than singular or myopic points of view.

The powerful information processing capacities of humans in complex systems may furnish unique opportunities to apply the ideas developed here about human synchronicity to other contexts. We speculate that in many increasingly rich information environments there are benefits to understanding synchronicity. For example, currently in the domain of intelligence and national security, many security officers face a frenetic pace of information not unlike the traders we studied. They too receive constant feeds of information-videos, text, voice, blogs, Really Simple Syndication (RSS) newsfeeds, and tweets-and are in constant communication with their own instant message network throughout the day. Moreover, like traders they are also racing to disambiguate news. Disambiguating information quickly means a potential preempt of an attack whereas advanced or delayed disambiguation can mean "jumping the gun" or waiting too long, respectively (30). Disease control agencies around the world all monitor large amounts of time-sensitive data in attempts to identify possible outbreaks. In both situations, and more generally in situations where information overloads might overwhelm individual decision-making ability and information is time sensitive, creating systems that can capture moments of synchronicity may help identify whether an action is functional or not.

Using observational data to describe this phenomenon provided a rich mix of real data but we are unable to completely test these mechanisms. Future work might devise experiments, perhaps in one of the mock trading laboratories now in existence in universities, by manipulating the content and rate of change of market news, providing access vs. no access to instant message communication networks, and changing the information sampled from the instant message networks from myopic to diverse. Future research might also begin to examine the potential dysfunctions of synchronicity in human complex systems. Under what

- 1. Strogatz S-H (2003) SYNC: The Emerging Science of Spontaneous Order (Hyperion, New York).
- Vicente R, Gollo L-L, Mirasso C-R, Fischer I, Pipa G (2008) Dynamical relaying can yield zero time lag neuronal synchrony despite long conduction delays. Proc Natl Acad Sci USA 105:17157–17162.
- Arenas A, Díaz-Guilera A, Kurths J, Moreno Y, Zhou C (2008) Synchronization in complex networks. *Phys Rep* 469:93–153.
- Schneidman E, Berry M-J, 2nd, Segev R, Bialek W (2006) Weak pairwise correlations imply strongly correlated network states in a neural population. *Nature* 440: 1007–1012.
- 5. Sumpter D-J-T (2006) The principles of collective animal behaviour. *Philos Trans R Soc Lond B Biol Sci* 361:5–22.
- 6. Couzin I-D (2007) Collective minds. Nature 445:715.
- Cole B-J (1991) Short-term activity cycles in ants: Generation of periodicity through worker interaction. Am Nat 137:244–259.
- Greenfield M-D, Roizen I (1993) Katydid synchronous chorusing is an evolutionary stable outcome of female choice. *Nature* 364:618–620.
- Ermentrout B (1991) An adaptive model for synchrony in the firefly Pteroptyx malaccae. J Math Biol 29:571–585.
- Cooley J-R, Marshall D-C (2001) Sexual signaling in periodical cicadas, Magicicada spp. Behaviour 138:827–855.

conditions does collective genius turn into mob madness? Another direction for future research is to explore the differences between synchronicity and other collective behavior mechanisms.

#### **Materials and Methods**

Data. We observed all of the 66 day traders at an anonymous trading firm from September 26, 2007 to February 20, 2009. Day traders keep short-term positions and do not hold inventories of stocks; they enter and exit positions each day, normally between 9:30 AM and 4:00 PM. Our traders are "pointand-clickers"-they make trades in real time 98% of the time (the 1.2% of the trades done algorithmically were omitted and did not affect the results). Forty to 70% of the trading on the New York Stock Exchange (NYSE) is point-and-click. We observed these traders trading ~4,500 different stocks over various exchanges, which suggests that they sample a large part of the market. As in most trading firms, traders do not trade every day of every week for various reasons. Similarly, in this firm, no more than 22 traders were at their desks on any one day. We analyzed all of the >1 million intraday stock trades of these day traders and their >2 million instant messages exchanged across their networks. The performance data were calculated by the firm using standard industry metrics. Traders cannot trade via IMs.

**Logistic Regression.** To check the robustness of the association between synchronous trading and individual performance to other potential influences such as number of trades and daily uncertainty, we performed the same analysis with terms for number of trades and an interaction term for number of trades and  $s_{ij}$ , and we also controlled for market volatility (i.e., VIX). The extended model has the form  $logit(p_{ij}) = \alpha + \beta s_{ij} + \gamma k_{ij} + \delta s_{ij}k_{ij} + \epsilon v_j$ . Additionally, to control for unobservable factors of each particular trader, we used fixed effects (dummy variables for each trader) in the logistic regression. Under all circumstances, synchronous trading was significantly and positively associated with individual performance.

Association Between Synchronous Trading and IM–Trade Coupling. To check the robustness of the association between IM–trade coupling and synchronous trading to other potential influences such as number of IMs and daily uncertainty, we performed a linear regression with terms for number of IMs and an interaction term for number of IMs and  $\theta_{ij}$ , and we also controlled for market volatility (i.e., VIX). The extended model has the form  $s_{ij} = \alpha + \beta s_{ij} +$  $\gamma \theta_{ij} + \delta s_{ij} \theta_{ij} + \varepsilon v_j$ . Additionally, to control for unobservable factors of each particular trader, we used fixed effects (dummy variables for each trader) in the regression. Under all circumstances, IM–trade coupling was significantly and positively associated with synchronous trading.

ACKNOWLEDGMENTS. We thank Alex Arenas, Jordi Bascompte, Jordi Duch, William Kath, Tae-Hyun Kim, Eduardo López, Hani Mahmassani, Dean Malmgren, Alejandro Morales Gallardo, Mason Porter, Mark Rivera, Daniel Stouffer, Felix Reed-Tsochas, Marta Sales-Pardo, Uri Wilensky, and the members of the Northwestern Institute on Complex Systems weekly seminar series for useful discussions that led to the improvement of this work. We also thank the Kellogg School of Management, Northwestern University, and the Northwestern Institute on Complex Systems for financial support. Research was also sponsored by the Army Research Laboratory and was accomplished under Cooperative Agreement W911NF-09-2-0053.

- Merton R-K (1961) Singletons and multiples in scientific discovery: A chapter in the sociology of science. Proc Am Philos Soc 105:470–486.
- 12. Galton F (1907) Vox populi. Nature 75:450.
- Néda Z, Ravasz E, Brechet Y, Vicsek T, Barabási A-L (2000) The sound of many hands clapping. Nature 403:849–850.
- Hong L, Page S-E (2004) Groups of diverse problem solvers can outperform groups of high-ability problem solvers. Proc Natl Acad Sci USA 101:16385–16389.
- Eckmann J-P, Moses E, Sergi D (2004) Entropy of dialogues creates coherent structures in e-mail traffic. Proc Natl Acad Sci USA 101:14333–14337.
- May R-M, Levin S-A, Sugihara G (2008) Complex systems: Ecology for bankers. Nature 451:893–895.
- 17. Whaley R-E (2000) The investor fear gauge. J Portfolio Manage 26:12-17.
- Moro E, et al. (2009) Market impact and trading profile of hidden orders in stock markets. Phys Rev E Stat Nonlin Soft Matter Phys 80:e066102.
- Tetlock P (2007) Giving content to investor sentiment: The role of media in the stock market. J Finance 62:1139–1168.
- Bouchaud J-P, Farmer J-D, Lillo F (2009) How markets slowly digest changes in supply and demand. Handbook of Financial Markets: Dynamics and Evolution (Elsevier/ North-Holland, New York), pp 57–160.
- 21. Brock W, Lakonishok J, Lebaron B (1992) Simple technical trading rules and the stochastic properties of stock returns. *J Finance* 47:1731–1764.

**ECONOMIC** SCIENCES

- Back K, Pedersen H (1998) Long-lived information and intraday patterns. J Financ Mark 1:385–402.
- Antweiler W, Frank M-Z (2004) Is all that talk just noise? The information content of internet stock message boards. J Finance 59:1259–1294.
- Hong H, Stein J-C (2003) Differences of opinion, short-sales constraints, and market crashes. Rev Financ Stud 16:487–525.
- Zhao Z, et al. (2010) Effect of social group dynamics on contagion. Phys Rev E Stat Nonlin Soft Matter Phys 81:056107.
- Leskovec J, Horvitz E (2008) Planetary-scale views on a large instant-messaging network. Proceedings of the International WWW 2008 Conference, eds Ma W-Y, Tomkins A, Zhang X (Association for Computing Machinery, New York), pp 915–924.
  Cetina K-K, Bruegger U (2002) Global microstructures: The virtual societies of financial

- markets. *Am J Sociol* 107:905–950. 28. Steven R, Galloway T, Berka C, Behneman A (2010) A neurophysiologic approach for
- Steven K, Galloway T, Berka C, Benneman A (2010) A neurophysiologic approach for studying team cognition. Proceedings of the Interservice/Industry Training, Simulation,

and Education Conference (I/ITSEC), (National Training and Simulation Association, Arlington, VA) article no. 10135.

- Lo C-C, Wang X-J (2006) Cortico-basal ganglia circuit mechanism for a decision threshold in reaction time tasks. *Nat Neurosci* 9:956–963.
- 30. Kiani R, Hanks T-D, Shadlen M-N (2006) When is enough enough? Nat Neurosci 9: 861–863.
- Torney C, Neufeld Z, Couzin I-D (2009) Context-dependent interaction leads to emergent search behavior in social aggregates. Proc Natl Acad Sci USA 106:22055–22060.
- Strogatz S-H, Abrams D-M, McRobie A, Eckhardt B, Ott E (2005) Theoretical mechanics: Crowd synchrony on the millennium bridge. Nature 438:43–44.
- Hunt D, Korniss G, Szymanski B-K (2010) Network synchronization in a noisy environment with time delays: Fundamental limits and trade-offs. *Phys Rev Lett* 105: 068701.
- 34. Hunt D, Korniss G, Szymanski B-K (2011) The impact of competing time delays in coupled stochastic systems. *Phys Lett A* 375:880–885.